

MONTHLY MEMBERSHIP PROGRESS REPORT

District 8 L

Results as of: 05/31/2018

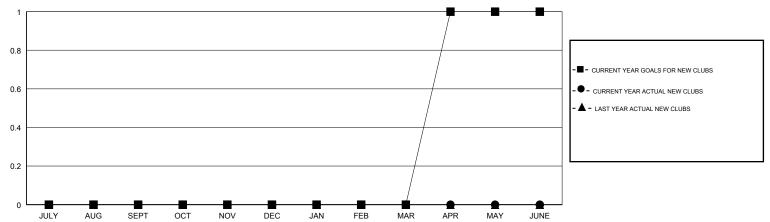


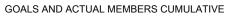
LOCATION LOUISIANA

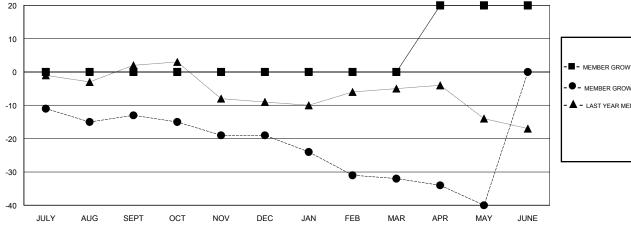
GMT CA

Clubs RESULTS FOR 2017-2018				Members			
					RESULTS FOR 2017-2018		
QUARTER	NEW CLUB GOAL	NEW CLUBS	DROPPED CLUBS	QUARTER	MEMBER GROWTH NET GOAL	MEMBER GROWTH ACTUAL	DROPPED MEMBERS ACTUAL (including transfers)
JULY/AUG/SEPT	0	0	0	JULY/AUG/SEPT	0	18	27
OCT/NOV/DEC	0	0	0	OCT/NOV/DEC	0	14	18
JAN/FEB/MAR	0	0	0	JAN/FEB/MAR	0	8	21
APR/MAY/JUNE	1	0	0	APR/MAY/JUNE	20	11	19

GOALS AND ACTUAL NEW CLUBS CUMULATIVE







■ ■ MEMBER GROWTH NET GOAL	
MEMBER GROWTH ACTUAL	
- A - LAST YEAR MEMBERSHIP ACTUAL	

DROPPED CLUBS: 0	
DROPPED MEMBERS	
DECEASED	15
CLUB CANCELLED	0
OTHER	70
TOTAL	85

15 CLUBS OF 22 ADDED 1 OR MORE	
NEW MEMBERS	

CLICK HERE FOR CUMULATIVE		
MEMBERSHIP DATA		

GENDER DISTRIBUTION		
MALE	604 (73.84%)	
FEMALE	214 (26.16%)	
Women Percentage Fiscal Year Goal: 30%		

DUES

TOTAL FAMILY UNIT MEMBERS 104

FAMILY MEMBERS PAYING HALF 53